Impact Factor – 6.261

### **INTERNATIONAL RESEARCH FELLOWS ASSOCIATION'S**

# **RESEARCH JOURNEY**

**International E-Research Journal** 

## **PEER REFREED & INDEXED JOURNAL**

February-2019

Special Issue – 154 A

# **Use of ICT in Teaching Learning Process**

#### **Guest Editor:**

I N T E

R N A T

I

0 N

A L

R E

S E A R

C

Η

F

E

L

L O

W

S

Α

S

S O C

Ι

Α

Т

I

0 N

S

#### Dr. Leena Pandhare

Principal, Late Bindu Ramrao Deshmukh Arts and Commerce Mahila Mahavidyalaya, Nashik Road

#### **Executive Editor of the issue:**

#### Mr. Tejesh Beldar

Asst. Prof. Late Bindu Ramrao Deshmukh Arts and Commerce Mahila Mahavidyalaya, Nashik Road

#### **Assistant Editor:**

#### Mr. Bhaskar Narwate

Late Bindu Ramrao Deshmukh Arts and Commerce Mahila Mahavidyalaya, Nashik Road

#### Chief Editor: Dr. Dhanraj Dhangar (Yeola)



This Journal is indexed in :

- University Grants Commission (UGC)
- Scientific Journal Impact Factor (SJIF)
- Cosmoc Impact Factor (CIF)
- Global Impact Factor (GIF)
- International Impact Factor Services (IIFS)





## **Impact Factor - 6.261**

# ISSN - 2348-7143

## **INTERNATIONAL RESEARCH FELLOWS ASSOCIATION'S**

# **RESEARCH JOURNEY**

International E-Research Journal

# **PEER REFREED & INDEXED JOURNAL**

February -2019 Special Issue – 154 A

# Use of ICT in Teaching Learning Process

#### **Guest Editor:** Dr. Leena Pandhare

Principal, Late Bindu Ramrao Deshmukh Arts and Commerce Mahila Mahavidyalaya, Nashik Road

#### Executive Editor of the issue: Mr. Tejesh Beldar

Asst. Prof. Late Bindu Ramrao Deshmukh Arts and Commerce Mahila Mahavidyalaya, Nashik Road

#### Assistant Editor: Mr. Bhaskar Narwate

Late Bindu Ramrao Deshmukh Arts and Commerce Mahila Mahavidyalaya, Nashik Road

## Chief Editor: Dr. Dhanraj Dhangar (Yeola)

# Swatidhan International Bublications

For Details Visit To : www.researchjourney.net

 ${f C}$  All rights reserved with the authors & publisher



#### Editorial Board Executive Editors :

Executive Editors : Prof. Tejesh Beldar, Nashikroad (English) Dr. Gajanan Wankhede, Kinwat (Hindi) Mrs. Bharati Sonawane-Nile, Bhusawal (Marathi) Dr. Rajay Pawar, Goa (Konkani)

#### <u>Co-Editors -</u>

**Chief Editor -**

Dr. Dhanraj T. Dhangar, Assist. Prof. (Marathi)

MGV'S Arts & Commerce College,

Yeola, Dist – Nashik [M.S.] INDIA

CO-LU	1013 -	
*	Mr.Tufail Ahmed Sha	ikh- King Abdul Aziz City for Science & Technology, Riyadh, Saudi Arabia.
*	Dr. Anil Dongre	- Head, Deptt. of Management, North Maharashtra University, Jalgaon
*	Dr. Shailendra Lende	- R.T.M. Nagpur University, Nagpur [M.S.] India
*	Dr. Dilip Pawar	- BoS Member (SPPU), Dept. of Marathi, KTHM College, Nashik.
*	Dr. R. R. Kazi	- North Maharashtra University, Jalgaon.
*	Prof. Vinay Madgaon	kar - Dept. of Marathi, Goa University, Goa, India
*	Prof. Sushant Naik	- Dept. of Konkani, Govt. College, Kepe, Goa, India
*	Dr. G. Haresh	- Associate Professor, CSIBER, Kolhapur [M.S.] India
*	Dr. Munaf Shaikh	- N. M. University, Jalgaon & Visiting Faculty M. J. C. Jalgaon
*	Dr. Samjay Kamble	-BoS Member Hindi (Ch.SU, Kolhapur), T.K. Kolekar College, Nesari
*	Prof. Vijay Shirsath	- Nanasaheb Y. N. Chavhan College, Chalisgaon [M.S.]
*	Dr. P. K. Shewale	- Vice Principal, Arts, Science, Commerce College, Harsul [M.S.]
*	Dr. Ganesh Patil	- M.V.P.'s, SSSM, ASC College, Saikheda, Dist. Nashik [M.S.]
*	Dr. Hitesh Brijwasi	- Librarian, K.A.K.P. Com. & Sci. College, Jalgaon [M.S.]
*	Dr. Sandip Mali	- Sant Muktabai Arts & Commerce College, Muktainagar [M.S.]
*	Prof. Dipak Patil	- S.S.V.P.S.'s Arts, Sci. and Com. College, Shindhkheda [M.S.]
<u>Advi</u>	<u>sory Board -</u>	
*	Dr. Marianna kosic	- Scientific-Cultural Institute, Mandala, Trieste, Italy.
*	Dr. M.S. Pagare - Di	rector, School of Languages Studies, North Maharashtra University, Jalgaon
*	Dr. R. P. Singh -Hol	D, English & European Languages, University of Lucknow [U.P.] India

- Dr. S. M. Tadkodkar Rtd. Professor & Head, Dept. of Marathi, Goa University, Goa, India.
- Dr. Pruthwiraj Taur Chairman, BoS., Marathi, S.R.T. University, Nanded.
- **Dr. N. V. Jayaraman** Director at SNS group of Technical Institutions, Coimbatore
- Dr. Bajarang Korde Savitribai Phule Pune University Pune, [M.S.] India
- Dr. Leena Pandhare Principal, NSPM's LBRD Arts & Commerce Mahila Mahavidyalaya, Nashik Road
- Dr. B. V. Game Act. Principal, MGV's Arts and Commerce College, Yeola, Dist. Nashik.

#### **Review Committee -**

- Dr. J. S. More BoS Member (SPPU), Dept. of Hindi, K.J.Somaiyya College, Kopargaon
- Dr. S. B. Bhambar, BoS Member Ch.SU, Kolhapur, T.K. Kolekar College, Nesari
- Dr. Uttam V. Nile BoS Member (NMU, Jalgaon) P.S.G.V.P. Mandals ACS College, Shahada
- Dr. K.T. Khairnar– BoS Member (SPPU), Dept. of Commerce, L.V.H. College, Panchavati
- Dr. Vandana Chaudhari KCE's College of Education, Jalgaon
- Dr. Sayyed Zakir Ali, HOD, Urdu & Arabic Languages, H. J. Thim College, Jalgaon
- Dr. Sanjay Dhondare Dept. of Hindi, Abhay Womens College, Dhule
- **Dr. Amol Kategaonkar** M.V.P.S.'s G.M.D. Arts, B.W. Commerce & Science College, Sinnar.

#### Published by –

© Mrs. Swati Dhanraj Sonawane, Director, Swatidhan International Publication, Yeola, Nashik Email : <a href="mailto:swatidhanrajs@gmail.com">swatidhanrajs@gmail.com</a> Website : <a href="mailto:www.researchjourney.net">www.researchjourney.net</a> <a href="mailto:Mobile">Mobile</a> : <a href="mailto:9665398258">9665398258</a>



#### INDEX

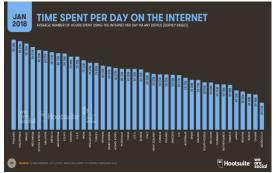
No.	Title of the PaperAuthor's Name	Page No.
1	Modernizing Pedagogy: Use of Visual Texts as A Means of MaximizingStudent Learning in the Literature ClassroomDivya R Krishnan	07
2	ICT and Commerce Pedagogy Dr. S. Balasubramanian	14
3	The Role of ICT in Improving Teaching and Learning Processes Dr. Rajshree R. Kapoor	17
4	ComparativeStudy ofApplicationofInformationCommunicationTechnologyand Traditional Method in Teaching and Learning Process ofIndian Education SystemDr. S. G. Deodhar & Dr. Sunil Joshi	19
5	Application of ICT for Teaching Learning Process of Commerce Ohol Pradeep & Prof. Biyani Pramod	23
6	Information and Communication Technology for Rural Poverty Alleviation in India <b>Prakash Kumar</b>	27
7	ICT Education in Scope of Rural Area : Special Reference of Nagpur DistrICT Dr. Gopal Zade	31
8	Study of ICT Implementation in Teaching Learning for MBA Students Madhuri Kharjul	35
9	Usability ICT Based Worker Course for Professional Development of Student Dr. Sanjivani Mahale, Madhav Palshikar Rahul Dhere & Vidyadevi Bagul	40
10	Importance of Social Media in our Life : Suervey of 2018 Dr. Sandhya Wankhde	44
11	Towards Making the Difference : ICT Application and English Language andLiterature TeachingDr. Pranavkumar Ratnaparkhi	50
12	Use of ICT in Distance Education Dr. Vishal Belsare	56
13	Aladdin Ka Chirag in English Language Classroom Milind Ahire & Dr. Bharati Khairnar	59
14	Technology in Education : Advantages and Disadvantages Yashwant Chaudhari	63
15	Use of ICT in Teaching Learning Process in Mental, Moral and Social Sciences Ulka Chauhan	68
16	Effective Teaching-Learning Strategies : A Psychological Perspective Rakesh More	71
17	Effective Use of ICT for Distance Learning Dr. U. Y. Kulkarni & Deepa Hinge	75
18	Application of ICT in English Language Teaching and Learning Chitra Gaidhani	78
19	The Role of ICT in Improving Teaching and Learning Process Dr. Sandhya Kale	82
20	The Effective Use of ICT for Distance Learning Process Anup Mohadkar	89
21	Use of ICT in Teaching and Learning Process of Language and Social Science Miss. Ayesha Shaikh	93



#### **Imprtance of Social Media in Our Life : Suervey of 2018**

Dr. Sandhya Wankhede

Associate Professor, S.R.B.T.College, Mouda.



The new 2018 Global Digital suite of reports from We Are Social and Hootsuite reveals that there are now more than 4 billion people around the world using the internet.Well over half of the world's population is now online, with the latest data showing that nearly *a quarter of a billion* new users came online for the first time in 2017. Africa has seen the fastest growth rates, with the number of internet users across the continent increasing by more than 20 percent year-on-year.

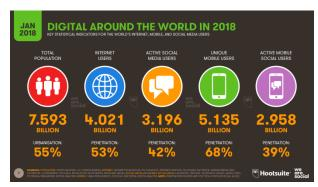
Much of this year's growth in internet users has been driven by more affordable smartphones and mobile data plans. More than 200 million people got their first mobile device in 2017, and two-thirds of the world's 7.6 billion inhabitants now have a mobile phone.

More than half of the handsets in use today are 'smart' devices too, so it's increasingly easy for people to enjoy a rich internet experience wherever they are.

Social media use continues to grow rapidly too, and the number of people using the top platform in each country has increased by almost 1 million new users every day during the past 12 months. More than 3 billion people around the world now use social media each month, with 9 in 10 of those users accessing their chosen platforms via mobile devices.

You'll find the key insights from this year's reports in our more detailed analysis below, but here are the essential headlines for digital in 2018:

The number of internet users in 2018 is 4.021 billion, up 7 percent year-on-year The number of social media users in 2018 is 3.196 billion, up 13 percent year-on-year The number of mobile phone users in 2018 is 5.135 billion, up 4 percent year-on-year



Just before we dig into those essential findings, we'd like to say a big thank you to the data partners making this year's reports possible: <u>GlobalWebIndex</u> <u>GSMA Intelligence</u> Statista

Locowise SimilarWeb

So, what does all of their valuable data tell us?

#### 1.A billion years

It's not just the number of people using the internet that has increased this year; the amount of time that people spend on the internet has also gone up over the past 12 months.



The latest data from GlobalWebIndex shows that the average internet user now spends around 6 hours each day using internet-powered devices and services – that's roughly one-third of their waking lives.

If we add this together for all 4 billion of the world's internet users, we'll spend a staggering *1 billion years* online in 2018.

2. Distributing the futureAs

we noted in last year's analysis report, internet access isn't evenly distributed around the world.

That's still true in 2018, but things are starting to change.



Internet penetration rates may still be low across much of Central Africa and Southern Asia, but these regions are also seeing the fastest growth in internet adoption.

Users in Africa are up by more than 20 percent year-on-year, with the reported number of internet users in Mali increasing by almost *6 times* since January 2017. The number of internet users in Benin, Sierra Leone, Niger, and Mozambique has more than doubled over the past year too.

This isn't just a story about 'the next billion', though. Accelerating access in developing economies will impact the internet experience for users everywhere, as companies like Google, Facebook, Alibaba, and Tencent strive to deliver scalable global products that address the needs and contexts of these new users.

	DAGED ON INT	ERNET PENED	RATION IN CO	OUNTRIES WITH A NATI	ONAL POPU	LATION OF 50,000 PEOPLE OR MORE		
HIGI	HEST PENETR	ATION	%	USERS	#	LOWEST PENETRATION	%	USERS
1 QATA	R		99%	2,640,360	213	NORTH KOREA	0.06%	16,000
	D ARAB EMIR	ATES	99%	9,376,171		ERITREA	1%	71,000
3 KUW	AIT		98%	4,100,000	211	NIGER	4%	946,440
4 BERN	IUDA		98%	60,125	210	WESTERN SAHARA	5%	28,000
5 BAHR	AIN		98%	1,499,193	209	CHAD	5%	756,329
6 ICELA	ND		98%	329,675	208	CENTRAL AFRICAN REPUBLIC	5%	246,432
7 NOR	NAY		98%	5,222,786	207	BURUNDI	6%	617,116
B ANDO	ORRA		98%	75,366	206	DEM REP. OF THE CONGO	6%	5,133,940
9 LUXEI	MBOURG		98%	572,216	205	GUINEA-BISSAU	6%	120,000
DENN	MARK		97%	5,571,635	204	MADAGASCAR	7%	1,900,000

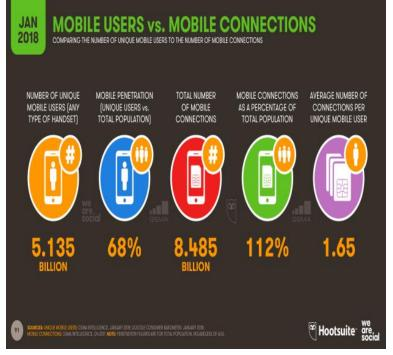
These changes will have a profound influence on the future of the internet, so we'll explore this topic in more detail in a separate blog post over the next few days.

3. Connections to go More than two-thirds of the world'spopulation now has a mobile, with most people now using a smartphone.



**'RESEARCH JOURNEY'** International E- Research Journal Impact Factor - (SJIF) - <u>6.261</u>, (CIF) - <u>3.452(2015)</u>, (GIF)-<u>0.676</u> (2013) Special Issue154A- Use of ICT in Teaching Learning Process UGC Approved Journal

ISSN : 2348-7143 February-2019



The number of unique mobile users around the world is up by more than 4 percent year-on-year, although penetration rates remain below 50 percent across much of Central Africa.

Smartphones are the world's preferred choice for going online too, accounting for a greater share of web traffic than all other devices combined.

What's more, this data is just for web use. The latest data from App Annie shows that people now spend 7 *times* longer using mobile apps compared to mobile web browsers, so mobile's 'share of internet' is likely even higher than the figures above suggest.

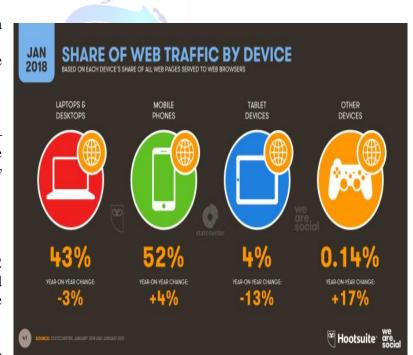
The latest data from Facebook reinforces this finding, with just 5 percent of the

platform's global user base not accessing the platform via a mobile device.

 Eleven new users a second Almost 1 million people started

using social media for the first time every day over the past year – that's equivalent to more than 11 new users every second.

The global number of people using social media has grown by 13 percent in the past 12 months, with Central and Southern Asia recording the fastest gains (up 90 percent and 33 percent respectively). Saudi Arabia has posted the



fastest individual country growth rate across our 40 focus economies at 32 percent, but India is only just behind, with 31 percent annual growth in social media users.

As part of this growth, we're seeing larger numbers of older users joining social media too. On Facebook alone, the number of users aged 65 and above has increased by almost 20 percent in the past 12 months.



The number of teenagers using Facebook has also increased, but the number of users aged 13 to 17 has only grown by 5 percent since January 2017.

Gender ratios remain a concern across the internet though, with the latest data from Facebook suggesting that women are still significantly underrepresented across much of Central Africa, the Middle East, and Southern Asia.

- 4. The Philippines keeps its crown for the third year in a
- row, Filipinos spend the greatest amount of time on social media, with the average user in the country spending almost 4 hours on social every day.

2 UKRAINE 57% 7,400,000 02 AFGHANISTAN   3 MOLDOVA 56% 560,000 03 CHAD   + RUSSIA We 56% 20,000,000 04 SOUTH SUDAN   5 LATVIA SOUTH SEG 55% 510,000 05 NIGER	% 85% 84% 82% 82% 81%	MALE USERS 2,000,000 3,000,000 230,000 150,000
2 UKRAINE 57% 7,400.000 02 AFGHANISTAN   3 MOLDOVA 56% 560,000 03 CHAD   4 RUSSIA VIE 56% 20,000,000 04 SOUTH SUDAN   5 LATVIA 55% 510,000 05 NIGER	84% 82% 82%	3,000,000 230,000
3 MOLDOVA 56% 560,000 03 CHAD 4 RUSSIA 96 56% 20,000,000 04 SOUTH SUDAN 5 LATVIA 55% 510,000 05 NIGER	82% 82%	230,000
4 RUSSIA WE 56% 20,000,000 04 SOUTH SUDAN 5 LATVIA SOCIAL 55% 510,000 05 NIGER	82%	
5 LATVIA SOCIOI 55% 510,000 05 NIGER		150,000
0 LATTIN 0078 010,000 00 MIGER	0104	
6 VENEZUELA 55% 7,700,000 06 PAKISTAN	01.70	390,000
	77%	27,100,000
7 KAZAKHSTAN 55% 3,200,000 07 INDIA	77%	192,300,000
8 FRENCH POLYNESIA 55% 94,000 08 MALI	76%	1,300,000
9 CURAÇAO 55% 71,000 09 QATAR	76%	2,400,000
0 MACAU 55% 230,000 10 OMAN	76%	2,000,000

The Brazilians are catching up though, and the Indonesians and the Thais have overtaken the Argentinians to take the third and fourth spots in this year's rankings.

**RESEARCH JOURNEY** 

#### 6. Facebook still dominates

It's been another good year for Mark Zuckerberg and team, with all of Facebook Inc.'s platforms posting impressive growth during 2017.

Facebook's core platform still dominates the global social landscape, with total users up 15 percent year-on-year to reach almost 2.17 billion at the start of 2018.

WhatsApp and Facebook Messenger both grew twice as fast as the core Facebook platform though, with the number of people using each messenger app up by 30 percent year on year.

Both apps are still tied in terms of user numbers, but the latest data from <u>SimilarWeb</u> shows that WhatsApp has the stronger geographic position. WhatsApp is now the top messenger app in 128 countries around the world, compared to Facebook Messenger's 72.

There are now only 25 countries around the world where a Facebook-owned app isn't the top messenger platform.

Despite these impressive messenger stats though, Instagram managed to claim Facebook Inc.'s standout growth story over the past 12 months, with the number of global users up by a third.



To help businesses everywhere quantify the Instagram opportunity in their respective countries, we've included local numbers for Instagram use across more than 230 countries in this year's regional reports. You'll find links to those at the end of this post.

7. Organic reach continues to fall

For this year's reports, we've teamed up with <u>Locowise</u> to share details of Facebook reach and engagement for 179 countries around the world.

As expected, organic reach and engagement have both dropped over the past year, with average reach down by more than 10 percent year-on-year.

Despite the depressing trends, these numbers will be valuable benchmarks for marketers everywhere – especially because they offer insights into the number of brands using paid media (note that the chart below is a summary of slides 69 and 72 in the Digital in 2018 report).



8. Mobile connection speeds increase Mobile data connections are getting faster all over the world, with <u>GSMA Intelligence</u> reporting that more than 60 percent of mobile connections can now be classified as 'broadband'.

However, there are significant differences in mobile connection speeds between countries. Mobile users in Norway enjoy average download speeds of more than 60 Mbps; almost three times the global average.

Mobile users in 6 countries – including the Netherlands, Singapore, and the UAE – now enjoy average connection speeds of more than 50 Mbps.


At the other end of the spectrum, mobile users in 18 countries – including India and Indonesia – still suffer from average connection speeds of less than 10 Mbps.

There is good news, though: average mobile connection speeds increased by more than 30 percent over the past year.

This isn't just good news for the impatient, either; faster connections may also help to reduce stress. <u>Research</u> has shown that delays of just *a few seconds* while buffering video content can trigger the same increase in anxiety levels as watching a horror movie on your own, or trying to solve a complex maths problem.

Partly thanks to these faster download speeds, the average smartphone user around the world now consumes almost 3GB of data every month – an increase more than 50 percent since this time last year.

9.E-commerce spend jumps The latest data from <u>Statista</u>'s *Digital Market Outlook* shows that the total value of the e-





commerce market for consumer goods grew by 16 percent over the past year. Total annual spend in 2017 reached almost US\$1.5 trillion, with fashion products representing the largest single category.

Worldwide, the number of people using e-commerce platforms to buy consumer goods (e.g. fashion, food, electronics, and toys) grew by 8 percent, with almost 1.8 billion people around the world now buying online.

Roughly 45 percent of all internet users now use e-commerce sites, but penetration varies considerably between countries.

#### **Reference :**

- **1.** www.wearesocial.com.
- 2. Global Media
- 3. Lokmat News
- 4. www.slideshare.net

